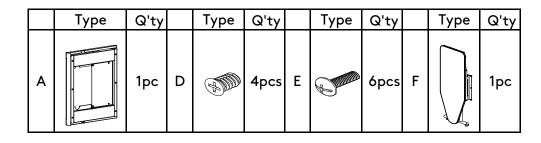
POP OUT IRONING BOARD-LEFT

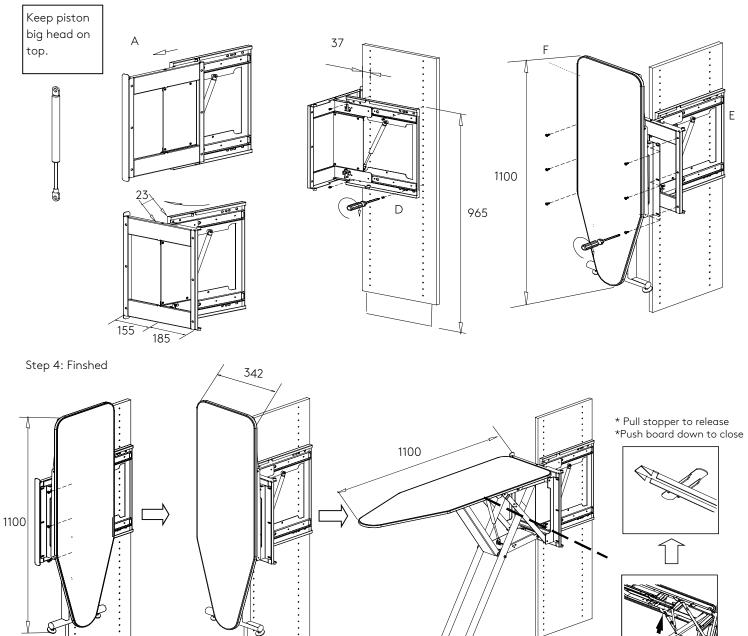
nikpoľ



Step 1: Pull-out the mechanism and swivel.

Step 2: Attach to partition using 4 euro screws(D), Top screw must be between 37.8" from the floor.

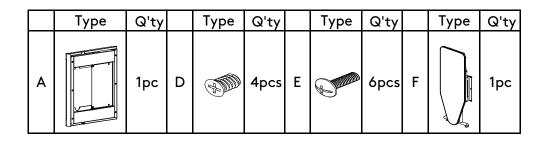
Step 3: Screw Ironing Board(F) to mechanism(A) using 6 machine screws(E).



Minimum internal cabinet width = 160mm

POP OUT IRONING BOARD-RIGHT

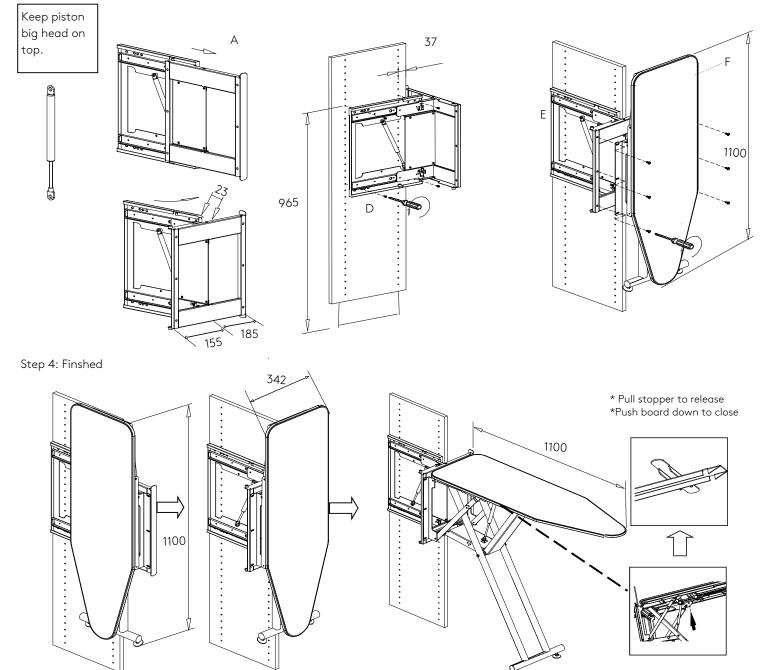
nikpol



Step 1: Pull-out the mechanism and swivel.

Step 2: Attach to partition using 4 euro screws(D), Top screw must be between 37.8" from the floor.

Step 3: Screw Ironing Board(F) to mechanism(A) using 6 machine screws(E).



POP OUT IRONING BOARD-RIGHT

nikpoľ

