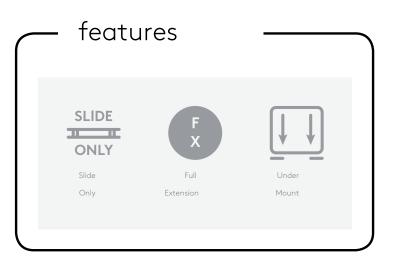




MAGIC MOVE

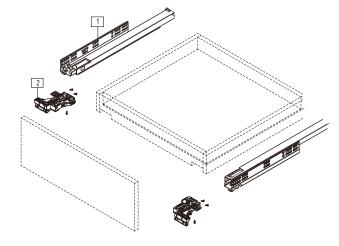
- Full extension, fully synchronized runner
- 40kg load capacity
- Zinc plated finish
- Drawer system self locks once positioned on slide
- Soft closing
- Bottom mounting
- 3D adjustment Up/down adjustment 0-2.5 mm Left/right adjustment ± 1.5 mm Depth adjustment 0-3mm
- Includes 3D front brackets with runners
- Maximum drawer side thickness: 16mm

Nominal Length	Magic Move
250 mm	DTCTS10250H
300 mm	DTCTS10300H
350 mm	DTCTS10350H
400 mm	DTCTS10400H
450 mm	DTCTS10450H
500 mm	DTCTS10500H
550 mm	DTCTS10550H
600 mm	DTCTS10600H





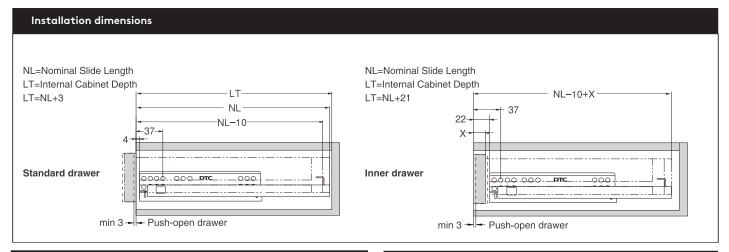
- 3D adjustable for a better retro-fitting of drawers
- Soft closing without additional parts
- Fully concealed runner
- No rebate required to accommodate runner




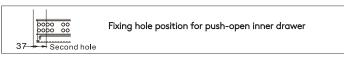


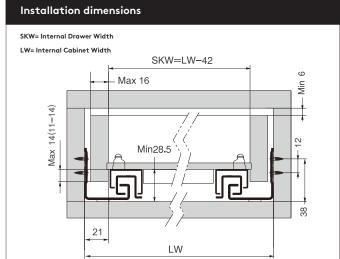
Magic Move Installation Instructions

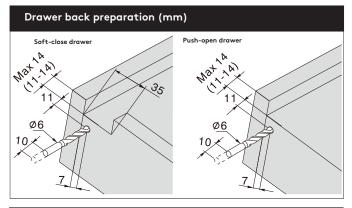


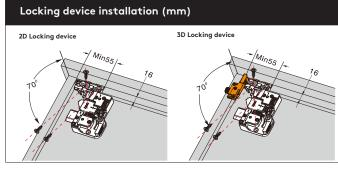












Magic Move Installation Instructions



