





AP-5IX99290AU

# 90cm Induction Cooktop with Integrated Extractor Fan

Cooktop Datasheet

#### Features & Benefits

#### **Easy Cleaning**

Frameless, flush installation to reduce cleaning surface. Glass top means a regular kitchen surface cleaner should be enough.

#### **Efficiency**

Pot detection switching for less panel operation. Cooking zone booster for quick heating. Zone linking possible for a larger cooking zone.

#### **Cooking Assist**

Timer and countdown function available.

#### Stylish Design

Sleek glass look in black colour that suits any modern style.

#### **Space Saving**

Flush installation integrates the surface for a wider workstation space. Slim and flat design requires less space for installation.

#### **Safety Feature**

Child lock and residual heat indicators to avoid accidents. A safety switch off is available in case of emergency.

**Cooking Zone** 

4 zones Ø 22cm

- 2.1 kW (3.7kW)

Touch control panel

located in front

LED display with 7 segments

Residual heat indicator

Pot detection

Display

Control

Power (+Booster)

#### **Multiple Cooking Zones**

4 zones that can be simultaneously used. Zone linking is possible between 2 adjacent zones.

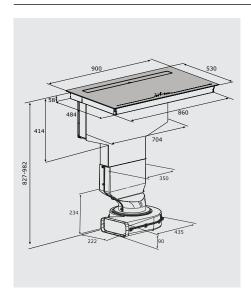
#### **Display and Controls**

Touch control panel and 7-segment digital LED display located in front. Electronic control in 10 power levels.

#### **Energy Source**

Electricity

# **Specification**



#### **Dimensions**

Appliance:

H827-982 ×

W900 × D530mm

Installation:

H58 × W8.2 × D495mm

#### Material

Surface: Glass ceramic

#### Weight

Net: 30.8kg

#### Type

Built-in, frameless combi-induction

#### **Finish**

Black

# Connection

- Voltage: 220-240 V
- Total connected load: 8 kW
- Frequency: 50/60 Hz
- Device color: Black
- Energy Source: Electric
- Approval certificates: CE, RCM
- Packaged unit dimensions:
- Niche dimensions:
- Device width: 900mm
- Dimensions of the device: 55 x 590 x 520 mm
- Length of connection cable: 150cm
- Plug type: without plug

#### **Accessories**



Nikpol | 1300 645 765 | www.nikpol.com.au | sales@nikpol.com.au

Head Office (VIC) | 6-12 Fairchild Street Heatherton VIC 3202 QLD | 19 William Farrior Place Eagle Farm QLD 4009 NSW | 2/5 Bessemer Street, Blacktown NSW 2148







AP-5IX99290AU

# 90cm Induction Cooktop with Integrated Extractor Fan

Extractor Fan Datasheet

#### Features & Benefits

#### Easy Cleaning

Glass surface means a regular kitchen surface cleaner should be enough. Removable water collection tank and dishwasher friendly grease trap for easy cleaning.

#### **Efficiency**

Control panel is in front of the unit, no need to reach into the extractor fan to operate.

#### **Automation**

Automatic overrun for circulation mode and 3-level overrun for 5/10/20 minutes. Blocks collection tank after 40 hours of operation.

#### Stylish Design

Sleek glass look in black colour that suits any modern style. Downward suction frees up space above the cooktop for a minimalistic design.

#### Space Saving

Compact design makes it suitable for installation in a kitchenette or kitchen island.

#### **Quiet but Powerful**

Wide opening allows for huge amount of extraction without being too loud.

#### Modes

Extraction Circulation (carbon filter required)


#### **Display and Controls**

Touch control panel and 7-segment digital LED display located in front. Electronic control in 5 power levels plus 1 intensive level.

## **Energy Source**

Electricity

# **Specification**



#### **Dimensions**

Appliance: <sup>H</sup>827-982 × w900 × □530mm Installation: H58 × W8.2 × D495mm

#### Material

Surface: Glass ceramic

# Weight

Net: 30.8kg

#### **Finish**

Black

#### Noise

Minimum: 45dB(A) Maximum: 65dB(A) Intensity: 70dB(A)

#### Fan Output

Extraction: 580m<sup>3</sup>/h Circulation: 450m<sup>3</sup>/h

#### **Intensity Level**

Extraction: 730m<sup>3</sup>/h Circulation: 560m<sup>3</sup>/h

#### **Grease Filter**

Metal grease filter Efficiency: Class B

#### **Collection Tank**

Capacity: 0.75L

# Display

LED display


#### Extraction


Downward


## Connection

- Voltage: 220-240 V
- Total connected load: 0.165kW
- Frequency: 50/60 Hz
- Device color: Black
- Energy Source: Electric
- Approval certificates: CE, RCM
- Packaged unit dimensions:
- Niche dimensions:
- Device width: 900mm
- Dimensions of the device: 55 x 590 x 520 mm
- Length of connection cable: 150cm
- Plug type: without plug

**Accessories** 











Nikpol | 1300 645 765 | www.nikpol.com.au | sales@nikpol.com.au

**Head Office (VIC)** | 6-12 Fairchild Street Heatherton VIC 3202 QLD | 19 William Farrior Place Eagle Farm QLD 4009 NSW | 2/5 Bessemer Street, Blacktown NSW 2148